



MEASURING MICROSCOPES

# MINI-SERIES

The lineup provides high accuracy and ease of use and meets a wide range of needs.

Measuring Microscopes

# MM-Series

The MM-series are products Nikon is most proud of, with a variety of enhanced features such as higher measurement accuracy and coordination with data processing systems.



# MM TYPE

Compact	Z Motorized	Variable Magnification	Z-axis Linear Scale	Basic
MM-200	MM-800N/LMT	MM-800N/LV	MM-800N/LT	MM-800N/T
	MM-800N/LMFA	MM-800N/LVFA	MM-800N/SLT	MM-800N/ST
	MM-400N/LMT	MM-400N/LV	MM-400N/LT	MM-400N/T
	MM-400N/LMFA	MM-400N/LVFA	MM-400N/SLT	MM-400N/ST
			MM-800N/LFA	MM-400N/M
			MM-400N/LFA	MM-400N/SM
PS	PO	PO	P	P

- In addition to the easy-to-use design, an motorized vertical movement mechanism is available.
- Newly developed transmissive lighting enables to switch white and green LED light (MM-400N, MM-800N)
- Improved body rigidity enables the mounting of a stage with a stroke of 300 x 200 mm (only for the MM-800N)
- Digital image measurement is possible with the E-MAX (V2 set) measurement support system.
- The newly developed DP-E1A data processing unit combine high functionality and ease of use.
- The coarse/fine movement switching lever and RESET/SEND button are near the X/Y axis handle of the stage.
- Aperture diaphragm function for transmitted illuminator is available for both MM-400N and MM-800N, supporting the measurement of cylindrical parts.
- Power consumption has been reduced by 10%\*1 compared to the former MM-400/MM-800 series models. The manufacturer provides environmentally friendly products and complies with the RoHS Directive and other laws and
- \*1. Calculated based on Nikon evaluation values \*2. Based on Nikon standards, in consideration of domestic and foreign laws and regulations





X-axis handle (around switch)

Y-axis handle (around switch)



# UNIVERSAL TYPE

#### Z Motorized Z-axis Linear Scale Basic MM-800N/LMU MM-800N/LU MM-800N/U MM-800N/SLU MM-800N/SU MM-400N/LMU MM-400N/LU MM-400N/U MM-400N/SLU MM-400N/SU

#### ■ Function Icons



#### Focusing Aid

The Focusing Aid (FA) ensures accurate Z-axis focusing.



### Universal Epi-illuminator Focusing Aid

A universal epi-illuminator with Focusing Aid (FA) mechanism.



#### Variable Magnification

Two objective lenses can be attached, making magnification changeover easy.



#### **Z-axis Motorized Motion**

A dedicated controller provides easy and accurate up/down



#### Dual Side Coarse/Fine Focus Knob

Coarse/fine focus knobs are on



#### Built-in Z-axis Linear Scale

Z-axis reading is possible for non-contact height measurement



#### Trinocular Optical Head

Ideal for configuration with hotomicrography equipment.



# Monocular Optical Head

For applications where cost



#### Universal Epi-illuminator Supports a wide range of applications.

LED Illuminator

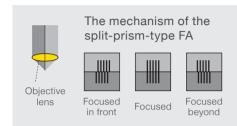
A high-intensity white LED uminator for brightfield use.


Highly accurate measurement is achieved with proven optical technology and control functions.

### Improved height measurement accuracy


### Focusing Aid (FA)

A newly developed split-prism-type FA with a clear pattern makes it possible to accurately focus in the Z-axis and reduces height measurement errors caused by the depth of field of the objective lens. There are two types of patterns, light and dark, and it is possible to switch between them according to the surface properties of the test object.










### Improved lighting performance for wide range of needs

#### LED Illuminator

The newly developed diascopic LED illuminator has now both white and green light sources (excluding MM-200), and the operator can easily switch the light without inserting or removing filters. The high-intensity white LED lighting has a constant color temperature and the light modulator responds quickly, so efficient high-precision measurement is possible. Furthermore, it has low power consumption and long life.





LED transmissive illuminator LED reflective illuminator

# 8-segment LED Ring Light CYN-E1 (option for MM-type)

- Highlights the edges of samples that are difficult to see under normal lighting, such as plastic
- Selectable 8-segment ON/OFF LED with a large amount of light and a 30° angle of incidence.
- Compatible with 1x, 3x, 5x, and 10x measuring microscope objective lenses



# UNIVERSAL TYPE

Enhanced height measurement and a variety of illuminators make possible both an expanded observation area and high-precision measurement

# Enhanced height measurement

#### Focusing Aid (FA)

There is a newly developed split-prism type FA. It enables more accurate focusing and reduces measurement errors caused by the depth of field of the objective lens. (Must be used with the LV-UEPI FA illuminator.)





Dark line pattern

Light line pattern

# Lineup of a variety of illuminators

- Universal Reflective Illuminator LV-UEPI2 Optimal illumination conditions can be linked to the field of view aperture, aperture diaphragm, and shutter.
- Universal Reflective Illuminator LV-UEPI Automatically opens the field of view aperture and aperture diaphragm when switching between brightfield and darkfield.
- FA Reflective Illuminator LV-UEPI FA Has the FA for more precise height measurement.

# **MM-200**

Compact, light, precise and easy to use measuring microscope for dimensioning and tolerancing



Shortens measurement time with its builtin 50 x 50 mm stage and rotating table.



Built-in light sources are all longlife white LEDs. The optional LED ring light enhances edge observation with the use of an oblique illumination angle.



Features a space-saving design with a footprint equivalent to an A3 size sheet, or 420 x 297 mm\*. \*Value does not include handles

A3 size

# Get digital image measurement with a video head, E-MAX, and color camera (optional)

#### E-MAX set

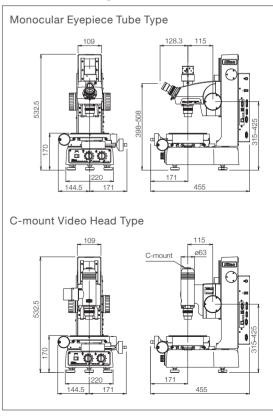
Combine digital camera with E-MAX software for advanced edge detection.



#### ■ Main Specifications

Туре	Monocular Eyepiece Tube Type	C-mount Video Head Type				
Optical head	MM-200 monocular optical head	C-mount video head for MM-200				
XYZ stroke	50 x 50 x	110 mm				
Stage accuracy	$2.5 + L/50 \mu m$ (with LEC), $3 + L/50 \mu m$ ( $L =$ measurement length in n					
Scale resolution	0.01 / 0.1 (default) / 1 / 10 μm					
Magnification accuracy	0.1 %					
Objective lenses	Standard: 3× (75.5 mm)					
(WD)	Optional: 1× (79 mm), 5× (64 mm), 10× (48 mm)					
Light sources	Standard: diascopic/	episcopic (white LED)				
	Optional: 8-segmented ring light (white LED)					
Dimensions & weight	316 x 455 x 533 mn	n (W x D x H), 40 kg				
Input voltage range	100 - 240 V	(Max. 1.8 A)				

### **■ Dimensional Diagram** (Unit: mm)



# MM TYPE

# Z Motorized

Vertical movement is motorized so it is easy on the operator, and precise movements are possible. When combined with the FA trinocular observation unit height measurement error can be minimized.

> MM-800N/LMT MM-400N/LMT



MM-800N/LMFA MM-400N/LMFA







# Variable magnification

Two objective lenses, low magnification and high magnification, can be mounted and it is easy to switch between them. A single microscope can efficiently perform wide-field measurement at low magnification and highprecision height measurement at high magnification.





#### ■ Main Specifications

Model	MM-800N/LMT, MM-800N/LMFA	MM-800N/LV, MM-800N/LVFA	MM-400N/LMT, MM-400N/LMFA	MM-400N/LV, MM-400N/LVFA	
Z-axis movement	Motorized (max. speed: 10 mm/sec)	Manual (dual side coarse/fine focus knob)	Motorized (max. speed: 10 mm/sec)	Manual (dual side coarse/fine focus knob)	
Optical head	Trinocular optical head,	Variable magnification optical head,	Trinocular optical head,	Variable magnification optical head,	
	Trinocular optical FA head	Variable magnification optical FA head	Trinocular optical FA head	Variable magnification optical FA head	
Eyepiece inclination angle		25	5°		
Eyepiece	CFWN10X (Field No. 20)				
Objective lenses (WD)	Measuring microscope objectives 1X (79 mm), 3X (75 mm), 5X (64 mm), 10X (48 mm), 20X (20 mm), 50X (15 mm), 100X (4 mm)	Low magnification: 1X (79 mm), 3X (75 mm), 5X (64 mm), 10X (48 mm) High magnification: 5X (64 mm), 10X (48 mm), 20X (20 mm), 50X (15 mm), 100X (4 mm)	Measuring microscope objectives 1X (79 mm), 3X (75 mm), 5X (64 mm), 10X (48 mm), 20X (20 mm), 50X (15 mm), 100X (4 mm)	Low magnification: 1X (79 mm), 3X (75 mm), 5X (64 mm), 10X (48 mm) High magnification: 5X (64 mm), 10X (48 mm), 20X (20 mm), 50X (15 mm), 100X (4 mm)	
Stage*1	MHS 12x8C, MHS 10x6B, MHS 8x6E	3, MHS 6x4B, MHS 4x4B, MHS 2x2B	MHS 6x4B, MHS 4x4B, MHS 2x2B		
Light Source	Dias	scopic: White LED (standard), Green	LED (standard) / Episcopic: White I	LED	
Maximum sample height	200	mm	150 mm		
Dimensions (WxDxH), Weight (approx.)*2	380(W)×703(E Approx	, , , , ,	300(W)×567(D)×638(H)mm, Approx. 50 kg		

<sup>\*1:</sup> When attaching a MHS 6x4B, MHS 4x4B, or MHS 2x2B stage to MM-800N, a stage adapter is required. \*2: Excludes stage and eyepiece

# Z-axis linear encoder

Dual-axis handle type with built-in Z-axis scale. An FA trinocular optical head or non-FA trinocular optical head can be selected according to the application.

MM-800N/LT MM-800N/SLT MM-400N/LT MM-400N/SLT





### Basic

These are basic types for the MM-800N and 400N measuring microscopes with excellent cost performance. The optical head and stage can be selected according to the measurement application. (for XY measurement only)





#### **■** Function Icons



#### Focusing Aid

The Focusing Aid (FA) ensures accurate Z-axis focusing.



#### Universal Epi-illuminator Focusing Aid

A universal epi-illuminator with Focusing Aid (FA) mechanism.



## Variable Magnification

Two objective lenses can be attached, making magnification changeover easy.



#### **Z-axis Motorized Motion**

A dedicated controller provides easy and accurate



#### **Dual Side Coarse/Fine** Focus Knob

Coarse/fine focus knobs are on both sides.



#### Built-in Z-axis Linear Scale

Z-axis reading is possible for non-contact height



# Trinocular Optical Head

Ideal for configuration with photomicrography equipment.



# Monocular Optical Head

For applications where cost performance is priority.



# Universal Epi-illuminator

Supports a wide range of applications.



#### LED Illuminator

A high-intensity white LED lluminator for brightfield use.

#### ■ Main Specifications

Model	MM-800N/L, MM-800N/LFA, MM-800N/SLT	MM-400N/L, MM-400N/LFA, MM-400N/SLT	MM-800N/T, MM-800N/ST	MM-400N/T, MM-400N/ST	MM-400N/M			
Z-axis movement								
Optical head	Trinocu	Trinocular optical head, Trinocular optical FA head Trinocular optical he						
Eyepiece inclination angle		25°			30°			
Eyepiece		CFWN10X (Field No. 20)						
Objective lenses (WD)	Measuring microscope objectives 1X (79 mm), 3X (75 mm), 5X (64 mm), 10X (48 mm), 20X (20 mm), 50X (15mm), 100X (4 mm)							
Stage*1	MHS 12x8C, MHS 10x6B, MHS 8x6B, MHS 6x4B, MHS 4x4B, MHS 2x2B	MHS 6x4B, MHS 4x4B, MHS 2x2B	MHS 12x8C, MHS 10x6B, MHS 8x6B, MHS 6x4B, MHS 4x4B, MHS 2x2B	MHS 6x4B, MHS 4x4B, MHS 2x2B				
Light Source	Dias	copic: White LED (standard), Gre	en LED (standard) / Episcopic: W	/hite LED				
Maximum sample height	t 200 mm 150 mm 200 mm 150 mm							
Dimensions (WxDxH), Weight (approx.)*2	380(W)×703(D)×725(H)mm, Approx. 72 kg	300(W)×567(D)×638(H)mm, Approx. 50 kg	380(W)×703(D)×725(H)mm, Approx. 72 kg	300(W)×567(D)×638(H)mm, Approx. 50 kg				

<sup>\*1:</sup> When attaching a MHS 6x4B, MHS 4x4B, or MHS 2x2B stage to MM-800N, a stage adapter is required. 2: Excludes stage and eyepiece

<sup>\*</sup>There is no measurement controller on the back side for S/SL type. Connection is made with the DP unit.

# UNIVERSAL TYPE

# Z Motorized

Universal-type with motorized vertical movement with universal reflective illuminator capable of brightfield, darkfield, simple polarization, and differential interference observation.



# Z-axis linear encoder

Dual-axis handle type with built-in Z-axis scale. Combining with the LV-UEPI FA reflective illuminator, high-precision height measurements can be made.



#### ■ Main Specifications

Model	MM-800N/LMU	MM-400N/LMU MM-800N/LU, MM-80		MM-400N/LU, MM-400N/SLU		
Z-axis movement	t Motorized (max. speed: 10 mm/sec) Manual (dual side coarse/fine focus knob)					
Optical head	C-TB binocular tube	e, LV-TI3 trinocular eyepiece tube, L\	/-TT2 tilting trinocular eyepiece tube	(with built-in reticle)		
Eyepiece		CFI10X (Field No. 22), C	CFI10XCM (Field No. 22)			
Objective lenses	TU Plan FLUOR EPI series, TU Plan FLUOR BD series, CFI L Plan EPI CR series					
Stage*1	MHS 12x8C, MHS 10x6B, MHS 8x6B, MHS 6x4B, MHS 4x4B, MHS 2x2B	MHS 6x4B, MHS 4x4B, MHS 2x2B				
Light Source		Diascopic: White LED (stan-	dard), Green LED (standard)			
	Episcopic: Universal epi-illumina	Episcopic: Universal epi-illuminator with Focusing Aid LV-U EPI FA, Universal epi-illuminator LV-U EPI2 <sup>*2</sup> , Universal epi-illuminator U-EP MM-LL LED Lamphouse (option for LV-U EPI and LV-U EPI2) <sup>*2</sup>				
Maximum sample height	200 mm	mm 150 mm 200 mm 150 m		150 mm		
Dimensions (WxDxH), Weight (approx.)*3	380(W)×703(D)×725(H)mm, Approx. 72 kg	300(W)×567(D)×638(H)mm, Approx. 50 kg	380(W)×703(D)×725(H)mm, Approx. 72 kg	300(W)×567(D)×638(H)mm, Approx. 50 kg		

- \*1: When attaching a MHS 6x4B, MHS 4x4B, or MHS 2x2B stage to MM-800N, a stage adapter is required.
- \*2: Used with TI-PS100W power supply + MM-LH60PC \*3: Excludes stage and eyepiece
- \*There is no measurement controller on the back side for S/SL type. Connection is made with the DP unit.

# Basic

Basic universal-type with universal reflective illuminator capable of brightfield, darkfield, simple polarization, and differential interference observation. (for XY measurement only)





#### ■ Main Specifications

Model	MM-800N/U, MM-800N/SU	MM-400N/U, MM-400N/SU			
Z-axis movement	Manual (dual side coarse/fine focus knob)				
Eyepiece Tube	C-TB binocular tube, LV-Tl3 trinocular eyepiece tube, LV-TT2 tilting trinocular eyepiece tube (with built-in reticle)				
Eyepiece	CFI10X (Field No. 22), (	CFI10XCM (Field No. 22)			
Objective lenses	TU Plan FLUOR EPI series, TU Plan FLU	JOR BD series, CFI L Plan EPI CR series			
Stage*1	MHS 12x8C, MHS 10x6B, MHS 8x6B, MHS 6x4B, MHS 4x4B, MHS 2x2B	MHS 6x4B, MHS 4x4B, MHS 2x2B			
Light Source	Diascopic: White LED (stan	dard), Green LED (standard)			
	Universal epi-illuminator LV-U EPI2	tor with Focusing Aid LV-U EPI FA, <sup>*2</sup> , Universal epi-illuminator U-EPI <sup>*2</sup> , on for LV-U EPI and LV-U EPI2) <sup>*2</sup>			
Maximum sample height	200 mm	150 mm			
Dimensions (WxDxH), Weight (approx.)*3	380(W)×703(D)×725(H)mm, Approx. 72 kg	300(W)×567(D)×638(H)mm, Approx. 50 kg			

- \*1: When attaching a MHS 6x4B, MHS 4x4B, or MHS 2x2B stage to MM-800N, a stage adapter is required.
- \*2: Used with TI-PS100W power supply + MM-LH60PC \*3: Excludes stage and eyepiece
- ${}^*\text{There is no measurement controller on the back side for S/SL type. Connection is made with the DP unit.}$

#### **■** Function Icons



#### Focusing Aid

The Focusing Aid (FA) ensures accurate Z-axis focusing.



# Universal Epi-illuminator Focusing Aid

A universal epi-illuminator with Focusing Aid (FA) mechanism.



#### Variable Magnification

Two objective lenses can be attached, making magnification changeover easy.



# Z-axis Motorized Motion

A dedicated controller provides easy and accurate up/down movements.



# Dual Side Coarse/Fine Focus Knob

Coarse/fine focus knobs are on both sides.



#### Built-in Z-axis Linear Scale

Z-axis reading is possible for non-contact height measurement.



#### Trinocular Optical Head

Ideal for configuration with photomicrography equipment.



#### Monocular Optical Head

For applications where cost performance is priority.



# Universal Epi-illuminator

Supports a wide range of applications.



### LED Illuminator

A high-intensity white LED illuminator for brightfield use.

series

series

# Stages Unit: mm Stages for MM-800N **PS 12x8C** Stage **PS 10x6B** Stage PS 8x6B Stage Stages for MM-400N PS 6x4B Stage PS 4x4B Stage PS 2x2B Stage

#### ■ Stage specifications

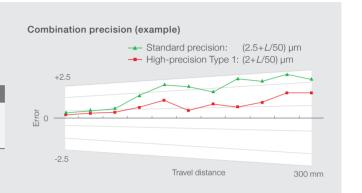
Туре	Surface area (mm)	Stage glass dimensions (mm)	Stroke (mm)	Reading method	Min. reading (µm)	Rotation range	Tool installation screw hall	Loading capacity (kg)	Weight (approx.)(kg)
PS 12x8C	448×320	330×230	300×200			. 00	16-M6 depth 10		67
PS 10x6B	398×260	305×190	250×150			±3° (Swivel plate)	12-M6 depth 10	20	51.5
PS 8x6B	348×260	255×190	200×150	- Linear		,	10-M6 depth 10		48.5
PS 6x4B	354×230	210×160	150×100	encoder	0.01	_	10-M6 depth 10	. 15	27.5
PS 4x4B	284×230	160×160	100×100		_	8-M6 depth 10		23.5	
PS 2x2B	Ø174	Ø107	50×50			360° (Rotating table)	6-M6 depth 7	5	15.5

### **MM Series High-Precision Type**

Nikon offers high-precision type measuring microscopes for customers who need higher precision. Type 1 is calibrated by a certified engineer for customer site.

Accuracy (with MM main body)	Stage
2.0 + L/50 μm (Type 1)* 2.5 + L/50 μm (Standard Type; calibration data included)*	MHS 12x8C, MHS 10x6B, MHS 8x6B, MHS 6x4B, MHS 4x4B, MHS 2x2B

To ensure accuracy, both types require a temperature controlled room. \*Please contact Nikon for details regarding Type 1.



# Stage Accessories

# Stage Adapter

Used to mount PS 6x4B, PS 4x4B, or PS 2x2B stages to MM-800N.



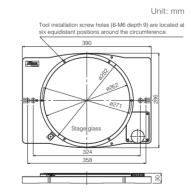
# Rotating Tables

# Rotating Table Type 4

For PS 12x8C\*, PS 10x6B, PS 8x6B



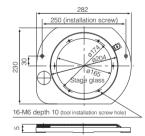
\*When using rotating table type 4, stage stroke is limited for X and Y axis.



# Rotating Table Type 3

For PS 6x4B, PS 4x4B





# ■ Rotating table specifications

Table	Table size(mm)	Glass insert size (mm)	Rotation range	Tool installation screw hole	Weight (kg)
Type 4	ø282	ø262	360° (uncalibrated)	6-M6 depth 9	Approx. 8
Type 3	ø204	ø165	360° (uncalibrated)	6-M6 depth 10	Approx. 5

# Tilting Center Fixture A

Used to hold machined samples for MM-200, PS 2x2B, and Rotating Table Type 3.

Max. sample diameter and length when held level (mm)	Center height (mm)	Tilting angle	Weight (kg)
ø68×120	45	10° (in 1° increment)	Approx. 2.2

# Large Stage Adjustment Knob

Enables fine adjustment of swivel plate rotation for PS 12x8C, PS 10x6B and PS 8x6B.



# Objectives 1x, 3x, 5x, 10x, 20x, 50x, 100x

These compact objectives feature long working distance and excellent resolution. Almost all have the same parfocal distances and come with lens adapters for quick and easy replacement.

• 3x objective is included with the measuring microscope



Magnification	1×	3×	5×	10×	20×	50×	100×
WD (mm)	79	75	64	48	20	15	4
NA	0.03	0.09	0.13	0.2	0.4	0.55	0.75

### Illuminators

### 8-Segment LED Ring Light

Enables illumination from eight directions.

- Can be used with MM-400N/800N and E-MAX
- RS-232C cable comes standard
- E-BUS cable is required to control with E-MAX



# Fiber-optics Illuminator Set

Offers easily adjustable brightness. The ring fiber illuminator minimizes shadows caused by any unevenness on the sample surface. The bifurcated fiber enables illumination from two directions.

- Cannot be used with metallurgical microscope objectives
- Cannot be mounted when using 20x, 50x and 100x measuring microscope objectives



### Ring Illuminator Adapter

Can be used to mount fiber-optic, fluorescent lamp, and LED ring illuminator.

• Cannot be mounted with 8-segment LED Ring Light

# LED Ring Illuminator

Ideal for use in a production environment as LEDs have long product life. Uses white LEDs with a variable intensity control and constant color temperature.

- Cannot be used with metallurgical microscope objectives
- Cannot be mounted when 20x, 50x and 100x measuring microscope objectives are used

# Protractor Eyepieces (for MM Type only)

Note: Monocular adapter is required when using these eyepieces with trinocular tubes

### Digital Protractor Eyepiece\*

Rotate crosshairs in the viewfield to measure angles.

Display unit: 1 minute, 10 minutes

\*Not available for S and SL models

# 1-Minute Reading Eyepiece

Viewfield includes crosshairs and 60° lines. Angle indexes are read by appropriate microscopes.

Measuring range: 360°

# Viewfield includes crosshairs and

angle indexes. When the knurled ring at the lower section of the eyepiece tube is turned, the crosshairs and the vernier both rotate 180°.

10-Minute Reading Evepiece







# Direct C-mount Adapter

Used to install C-mount camera on the measuring microscope.

• LV-TV tube is required

The use of the CFI60-2 series of high-performance objective lenses is possible, further improving optical performance

# The TU Plan Fluor series of standard objective lenses with both excellent chromatic aberration correction and long working distances

This is a universal-type standard objective lens that make possible all observation methods with a single objective lens: brightfield, darkfield, simple polarization, differential interference, and epifluorescence using not only the visible region but also the UV region.

This new optical system combines excellent chromatic aberration correction and long working distances. The edge detection for the location being measured and operability have been improved, and a wider variety of samples can be handled.









TU Plan Fluor series

#### Brightfield

Type	Magnification	NA	W.D.(mm)
TU Plan Fluor EPI	5x	0.15	23.5
	10x	0.30	17.5
TU Plan EPI ELWD	20x	0.40	19.0
	50x	0.60	11.0
	100x	0.80	4.5

#### • Brightfield/Darkfield

Type	Magnification	NA	W.D.(mm)
TU Plan Fluor BD	5x	0.15	18.0
	10x	0.30	15.0
TU Plan BD ELWD	20x	0.40	19.0
	50x	0.60	11.0
	100x	0.80	4.5

# Objective lenses with cover glass thickness correction rings The CFI L Plan EPI CR Series

These are objective lenses with correction rings. High-contrast observation of cells and patterns is possible without being affected by the cover glass.










The CFI L Plan EPI CR series with correction rings

#### With correction mechanism

Туре	Magnification	NA	W.D.(mm)	Glass thickness correction range (mm)
CFI L Plan EPI CR	20x	0.45	10.9-10.0	0-1.2
CFI L Plan EPI CR	50x	0.7	3.9-3.0	0-1.2
CFI L Plan EPI CRA	100x	0.85	1.2-0.85	0-0.7
CFI L Plan EPI CRB	100x	0.85	1.3-0.95	0.6-1.3



No correction for cover glass thickness (with 50× objective lens)

Corrected for cover glass thickness of 0.7 mm (with 50x objective lens)

# **Environmental Considerations**

The TU Plan Fluor and CFI L Plan EPI CR series use ecofriendly glass that does not contain lead, arsenic, or toxic substances, making them meet the environmental needs of the times.

# Tilting trinocular eyepiece tube

#### Tilting trinocular eyepiece tube

The LV-TT2 tilting trinocular eyepiece tube with built-in reticle offers comfort to all users, regardless of their viewing positions. The optical path changeover of 100:0/20:80 allows simultaneous use of a monitor.



# Manual nosepieces

A variety of manual control nosepieces are available to suit all needs.

	Brightfield	Darkfield	DIC
C-N6	0	_	_
L-NBD5	0	0	_
L-NU5	0	0	0

○: Supported —: Not supported

# New light source for EPI illuminators

A newly designed compact LED EPI lamphouse for brightfield, darkfield, and DIC observations has been added to the existing lineup.

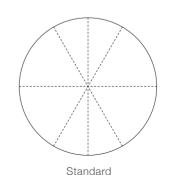


# Templates

The following dedicated templates are available to facilitate profile comparison and measurements.

Templates are designed for 3x objectives.

- Standard angle templates (standard)
- · Concentric (diameter 0.2-4.6)\*





Odricentile

<sup>\*</sup>Cannot be attached to monocular type

# E-Max Series

### FOV Measurement with advanced digital image processing technology

Combined with the V2 digital camera, E-MAX series software provides various advanced measurements and processing functions, ranging from 2D data processing and image measurement, to data storage. Automated edge detection with sub-pixel processing enables more precise and repeatable measurement.



E-MAX V2 set

# DP-E1A

#### Data Processor with improved accuracy and ease of use

Effectively used in combination with a measuring microscope/profile projector, the DP-E1A quickly calculates geometrical features with simple and interactive operations. Measurement results are automatically memorized as teaching steps and can be easily used as a measurement routine.

#### Simple & interactive operation

Feature Oriented Operation allows the user to conduct measurements by following the graphics, providing a seamless measuring environment. Measurement results are automatically memorized as teaching steps and can be easily used as a measurement routine.

#### GD&T compliance

Geometric Dimensioning & Tolerancing defined by the ANSI Y 14.5M Specification is supported. In addition to Location Tolerancing such as True Position, MMC and LMC, determination of Form, Orientation and Runout can be conducted interactively.

#### Multi-language support

English, German, Japanese and various other Asian and European languages are supported.

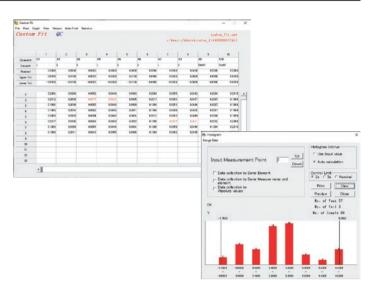


# Application Software for Measurement Support/Data Processing System

# Custom Fit QC: Report and chart generating

Suitable for lot control of inspection data such as maximum value, minimum value, range, standard deviation, and process capability index.

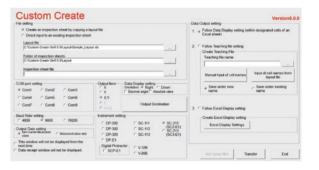
- Customization of inspection result sheets are possible, in addition to the 10 standard sheets
- BMP and JPEG files can be pasted onto the inspection result sheets
- · Graphs can be automatically generated
- · Displays are adjustable between degree/minute/second
- Easy to generate histograms, X-R control charts, and scatter diagrams



#### Custom Create: Direct link to Excel worksheets

Measurement data from counters and/or data processors can be transferred directly to Excel sheets. Multiple worksheets can be transferred at once, achieving efficient measurements.

- Compatible measuring instruments: MM-400/800 series, DP-E1A, V-20B, V-12B
- Allows data transfer to customized inspection-result sheet forms
- 3 standard inspection result sheets are available



#### Operating environment:

• Windows®7 or Windows®10 • Microsoft Excel® 2003 or later • Required memory: 512MB (min) • Codevelopment: Aria Co., Ltd.

# Counters

#### 3-Axis/2-Axis Counters

The display unit can be mounted on either side of the main body. Counters can be connected with data processors and digital printers via the RS-232C port.





3-axis counter

#### XY Reset Switch

Can be attached to the main body to easily reset values while using the stage.



X/Y-axis

#### Counter Remote Switch

Enables remote control of the counter's RESET and SEND.



# Digital Thermal Printer TSP743II

Connect to the MM-400N/800N control box to print out values from the counter.



Foot Switch

Used to send load command to DP-E1A. Frees both hands to enhance measurement efficiency.



# Calibration Scale 300 mm

Used to calibrate feeding accuracy of stage up to 300 mm. The scale is made of low expansion glass to minimize thermal error. Both 10 mm-interval sensor patterns and calibrations are provided.

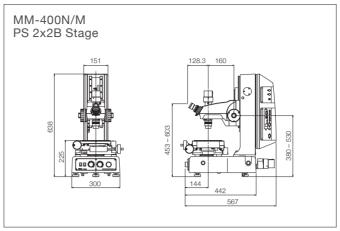
Accuracy: Within 1 µm against compensation values.

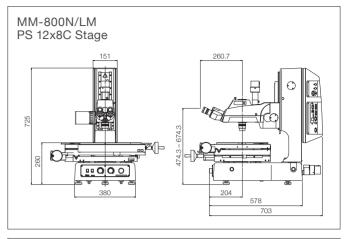
# Vibration Isolation Table

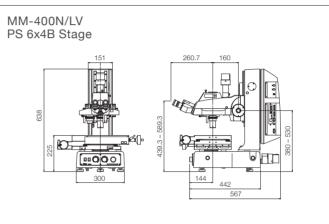
Provides a stable, even surface by reducing floor vibrations. Compatible with measuring microscopes, data processing systems, external light modulators, and computers.

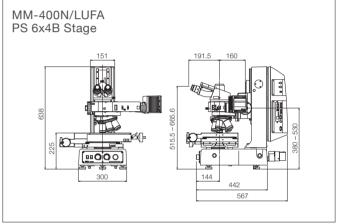
	MM-400N/800N
Installation part (WxD)	450(W)×689(D)mm
Dimensions (WxDxH)	1058(W)×689(D)×751(H)mm

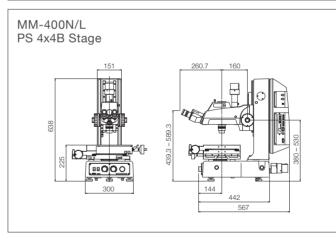
# ■ Dimensional Diagram

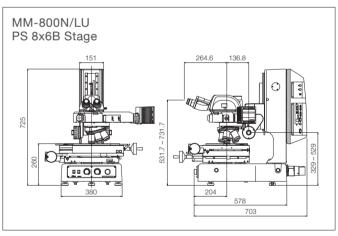


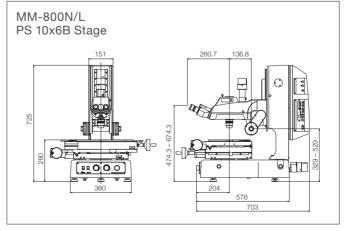


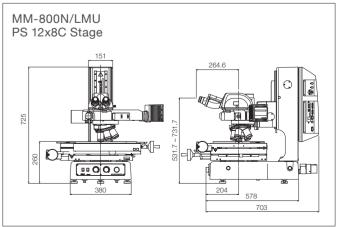






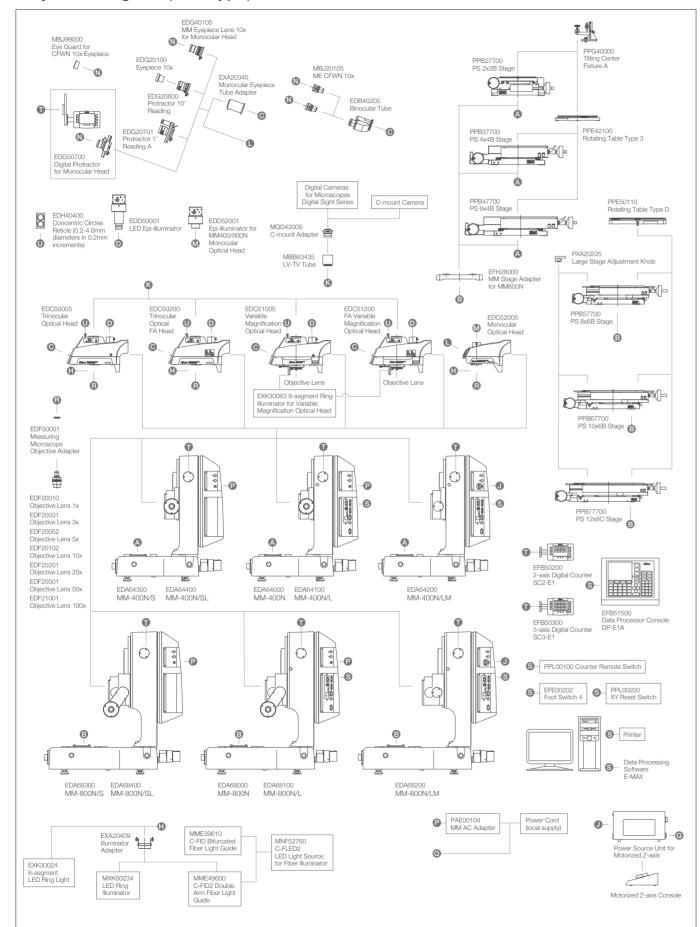




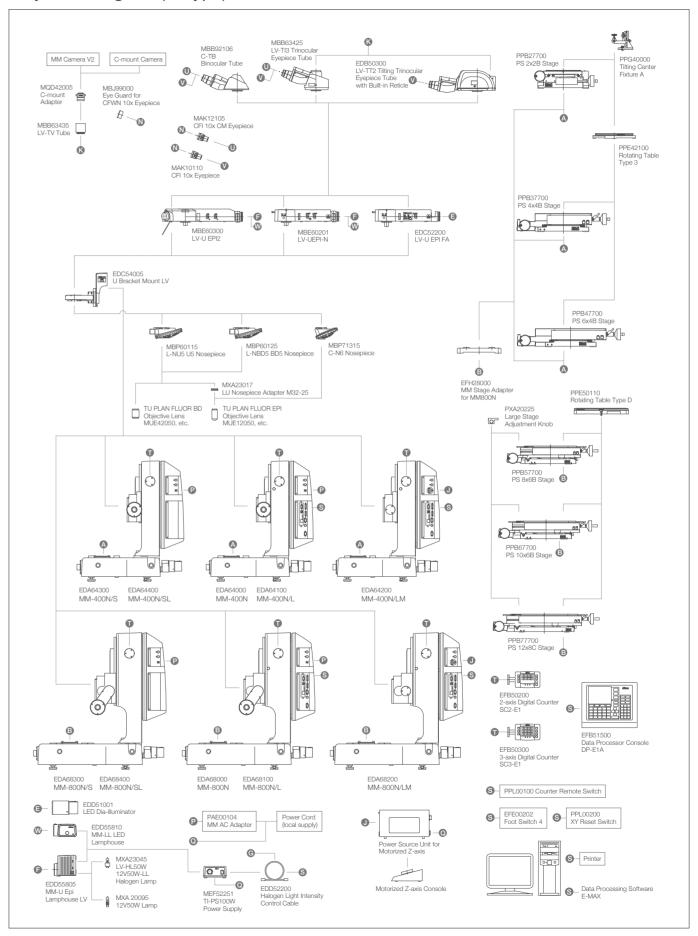


19

# ■ System Diagram (MM-Type)



# ■ System Diagram (U-Type)



<sup>\*</sup>Please contact Nikon sales for the combination of S/SL stand and DP-E1A.

# ■ Suggested Configuration Chart

# MM-Type

IVIIVI- I	ype											
		Model	MM-400N/S	MM-400N	MM-400N/L	MM-400N/SL	MM-400N/LM	MM-800N/S	MM-800N	MM-800N/SL	MM-800N/L	MM-800N/LM
		Z-axis Motion	Manual	Manual	Manual	Manual	Motorized	Manual	Manual	Manual	Manual	Motorized
		Z-axis Scale	No	No	Yes	Yes	Yes	No	No	Yes	Yes	Yes
		MM Controller Backpack Interface	No	Yes	Yes	No	Yes	No	Yes	No	Yes	Yes
			PS 4x4B	PS 2x2B	PS 6x4B	PS 6x4B	PS 6x4B	PS 8x6B	PS 10x6B	PS 10x6B	PS 12x8C	PS 12x8C
		Stage										
		Head	Trinocular	Monocular	Trinocular	Trinocular	Trinocular	Trinocular	Trinocular	FA	Trinocular	FA
		Illuminators	-	-	Fiber Ring	-	8-seg. LED Ring	-	White LED Ring	-	8-seg. LED Ring	8-seg. LED Ring
	Product Code	Data Processors	-	-	DP-E1A	_	E-MAX V2	_	DP-E1A	_	E-MAX V2	E-MAX V2
	EDA64000	MM-400N Stand		/								
	EDA64100	MM-400N/L Stand			1							
	EDA64200	MM-400N/LM Stand					/					
$\nabla$	EDA64300	MM-400N/S Stand	1									
tan	EDA64400	MM-400N/SL Stand	+ -			/						
Main Body Stand	EDA68000	MM-800N Stand				-			1	1		
pog	EDA68100	MM-800N/L Stand							-	-	/	
П										-	/	
Mai	EDA68200	MM-800N/LM Stand										✓
_	EDA68400	MM-800N/SL Stand								1		
	EDA68300	MM-800N/S Stand						1				
	PAE00104	MM AC Adapter	/	/	✓ 2pcs	/		1	✓ 2pcs	/	1	
	Local supply	Power Cable	1	1	✓ 2pcs	1	1	1	✓ 2pcs	1	1	1
	EDC52005	Monocular Optical Head		/								
		MM Eyepiece Lens 10x for Monocular										
	EDG40105	Head		/								
	EDC50005	Trinocular Optical Head	/		/	/	/	/	/		/	
Ø.		-				-	-	-	-		-	,
Optical Head and Eyepiece Tube/ Lenses Illuminators	EDC50200	Trinocular Optical FA Head	+ ,							1		1
9 %	EDB40205	Binocular Tube	/		✓	/	/	✓	1	/	/	1
biec to	MBJ20105	CFWN 10x Eyepiece (2pcs)	1		✓	✓	1	1	✓	1	1	✓
ina yer	EDD50001	LED Epi-illuminator	/		✓	1	/	✓	1	/	1	✓
岁트	EDD52001	Epi-illuminator for MM400N/800N		/								
a = :		Monocular Optical Head										
Head and Eyepiece Lenses Illuminators	EXK30024	8-segment LED Ring Light (100-240V)					1				1	✓
프 프	EXA20411	E-BUS Cable			1		1		1		1	1
<u>8</u>	Local supply	Power Cable					/				1	/
pti	EXA20409	Illuminator Adapter			/				/			
0	MME39610	C-FIR Ring Fiber Illuminator Guide			/				-			
	MNF52760	C-FLED2 LED Light Source for Fiber			1							
	MXK60234	Illuminator   LED Ring Illuminator							/			
	141741 10020-1	(100-240V) (ESD Type only)							•			
e (c	EDF20031	Objective Lens 3x	/	/	1	/	/	✓	1	/	1	1
cti	EDF20102	Objective Lens 10x								1		1
Objective Lenses	EDF50001	Measuring Microscope Objective Adapter	1	1	1	1	1	1	1	✓ 2pcs	1	✓ 2pcs
	PPB27700	PS 2x2B Stage	1	/		1				1		
Ś	PPB37700	PS 4x4B Stage	/	-								
99	PPB47700	PS 6x4B Stage			/	/	/			<del></del>		
<u>~</u>		0		-	· ·	-	-		-	-		
<u>:</u>	PPB57700	PS 8x6B Stage						1		<del></del>		
otat	PPB67700	PS 10x6B Stage							1	/		
ŭ	PPB77700	PS 12x8C Stage									1	✓
and Rotating Tables	EFH28000	MM Stage Adapter for MM800										
es s		(PS 6x4B or smaller)										
Stages	PXA20225	Large Stage Adjustment Knob						1	1	✓	/	✓
Ö	PPE42100	Rotating Table Type 3			1	1	1					
	PPE50110	Rotating Table Type 4						/	1	/		
	EFB50200	2-axis Digital Counter SC2-E1	1	1					1			
	EFB50300	3-axis Digital Counter SC3-E1		<u> </u>	/		/		<u> </u>	†	/	/
	EFB51500	Data Processor Console DP-E1A	+		✓ ✓		/		1		-	-
je			+		V		-		<b>✓</b>	<del></del>		-
Ę	PXA20218	SC-213 Z-signal Cable				/			-	/		
P H	PPL00200	XY Reset Switch		/								
ভ	EFE00202	Foot Switch 4			✓		1		✓		✓	✓
em	EXK30330	Thermal Printer Model TSP743 II			✓				✓			
yst	EXA20478	9-25 Pins RS-232C Cross Cable (2 m)			<b>√</b>				1			
S	EXK30105	Printer Paper			/				/			
sinč	Local supply	Power Cable			/				1	<b>†</b>		
Ses.	EDF11000		+				,		· ·		,	,
Jou		Data Processing Software E-MAX	+	-			/				<b>√</b>	<b>√</b>
Data Processing System and Printer	EXA20371	E-MAX Calibration Plate					/				/	<b>√</b>
Dat	EDE50100	MM Camera V2					1				1	/
	EDE50110	MM Camera V2 Cable					/				/	✓
	MBB63435	LV-TV Tube					1				1	1
	MQD42005	C-mount Adapter					1				/	✓

<sup>•</sup> MM Cable for Simultaneous Use (PXA20224) is required for simultaneous use of Foot Switch and [RESET/SEND] buttons.

# U-Type

U-Typ	Je										
		Model	MM-400N/U	MM-400N/LU	MM-400N/LMU	MM-800N/SU	MM-800N/LU	MM-800N/SLU	MM-800N/LMU	MM-800N/LMU	MM-800N/SLU
		Z-axis Motion	Manual	Manual	Motorized	Manual	Manual	Manual	Motorized	Manual	Manual
		Z-axis Scale	No	Yes	Yes	No	Yes	Yes	Yes	Yes	No
		MM Controller Backpack Interface	Yes	Yes	Yes	No	Yes	No	Yes	Yes	No
		Stage	PS 4x4B	PS 4x4B	PS 6x4B	PS 8x6B	PS 12x8C	PS 10x6B	PS 12x8C	PS 12x8C	PS 10x6B
		Head	C-TB	TT2	TI3	TI3	TT2	TT2	TT2	TT2	TI3
		Illuminator	LV-EPI LED	LV-U EPI FA	LV-U EPI2	LV-U EPI	LV-U EPI FA	LV-U EPI FA	LV-U EPI FA	LV-U EPI2	LV-U EPI FA
		Illuminators	_	E-MAX V2	E-MAX V2	_	E-MAX V2	-	E-MAX V2	E-MAX V2	LVOLITIA
	Due due do o de										
	Product Code	Data Processors	BF	BD-DIC	BD-DIC-FL	BF	BD-DIC	BD	BD-DIC	BD-DIC-FL	BF
	EDA64000	MM-400N Stand	1								
pug	EDA64100	MM-400N/L Stand		1							
et	EDA64200	MM-400N/LM Stand			/						
쓪	EDA64400	MM-400N/SL Stand									
å,	EDA68000	MM-800N Stand									
, c	EDA68100	MM-800N/L Stand					1				
표표	EDA68200	MM-800N/LM Stand							/	1	
Stand, U-bracket and Illuminator	EDA68400	MM-800N/SL Stand						1			/
Main Body	EDA68300	MM-800N/S Stand				/		•			, , , , , , , , , , , , , , , , , , ,
ĕ	PAE00104	MM AC Adapter	/	/		/	/	1			/
<u>a</u>		-	-								
2	Local supply	Power Cable	1	✓	✓	/	/	/	/	/	/
	EDC54005	U Bracket Mount LV	1	/	/	/	/	1	/	1	/
es	PPB37700	PS 4x4B Stage	1	✓							
ap.	PPB47700	PS 6x4B Stage			1						
Stages and Rotating Tables	PPB57700	PS 8x6B Stage				✓					
aff.	PPB67700	PS 10x6B Stage						1			1
30tž	PPB77700	PS 12x8C Stage					1		/	/	Ì
고	EFH28000	MM Stage Adapter for MM800N (PS 6x4B or smaller)									
a	PXA20225	Large Stage Adjustment Knob				/	/	/	/	/	/
ges	PPE42100	Rotating Table Type 3		/				•	•	*	· ·
Sta				-							
	PPE50110	Rotating Table Type 4						/			
	EFB50200	2-axis Digital Counter SC2-E1	1								
Data Processing System and Printer	EFB50300	3-axis Digital Counter SC3-E1		1	/		/		/	1	
yst	PXA20218	SC-213 Z-signal Cable						✓			1
g S	EFE00202	Foot Switch 4		/	/		1		/	1	
ocessing S and Printer	EDF11000	Data Processing Software E-MAX		1	1		1		1	1	
Ses Pd F	EXA20371	E-MAX Calibration Plate		1	/		/		/	1	
a ç	EDE50100	MM Camera V2		1	/		/		/	1	
fа	EDE50110	MM Camera V2 Cable		1	/		1		/	/	
Da	MBB63435	LV-TV Tube		/	/		/		/	/	
	MQD42005	C-mount Adapter		/	/		/		/	/	
	MQF52057	4-AC AC Adapter	/	· ·	· ·		-		,	,	
U-Epi Illuminators											
nat	Local supply	Power Cable	1								
Ē	MBE60201	LV-U EPI (BF DF DIC)				/					
=	EDC52200	LV-U EPI FA		1			1	1	1		✓
4	EDD51001	LED Dia-illuminator (used for U-FA as Epi-illuminator)		1			1	1	1		1
$\supset$	MBE60300	LV-U EPI2 (BF DF DIC FL)			/					1	
	MBN66750	YM-NCB25 NCB11			/	1				1	
es c	MBN66760	YM-ND25 ND4/ND16			/	/				1	
Iters and nt Sources	EDD55805	MM-U Epi Lamphouse LV			/	1				1	
ers t So	EDD55810	MM-LL LED Lamphouse			/	/				1	
Filte	MEF52251	TI-PS100W Power Supply (100-240V)			/	/				/	
		Power Cable			/	/				/	
	Local supply MBB92106	C-TB Binocular Tube	1		· ·	· ·	-			•	-
Tubes and Eyepiece Lenses			-	4.0			-				
anc Ler	MBB63425	LV-TI3 Trinocular Eyepiece Tube		✓ 2pcs	✓	✓					/
906	EDB50300	LV-TT2 Trinocular Tube with Built-in Reticle		✓			/	1	/	/	
Tut ebie	MAK10110	CFI 10x Eyepiece	1	1	1	1					1
	MAK12105	CFI 10x CM Eyepiece with Crosshairs	✓		✓	✓					1
p 8	MBP60115	L-NU5 U5 Nosepiece ESD		1	1		1		1		
rlovii epie	MBP60125	L-NBD5 BD5 Nosepiece						1			
Revloving Nosepiece	MBP71316	C-N6 Nosepiece (up to 5 objective lenses)	/			/					/
	MUE12050	TU PLAN FLUOR EPI 5x	/			/	1				/
	MUE12100	TU PLAN FLUOR EPI 10x	/			/	1				/
19.			-	-	-	-	-				
980	MUE21200	TU PLAN EPI ELWD 20xA	1			✓	-				✓ ·
ŏĕ	MUE21500	TU PLAN EPI ELWD 50xA	/			✓					/
Ac	MUE42050	TU PLAN FLUOR BD 5x		1	/		1	1	/	/	
pug	MUE42100	TU PLAN FLUOR BD 10x		✓	✓		1	✓	/	/	
80	MUE61200	TU PLAN BD ELWD 20x		1	/		1	1	/	1	
)SC	MUE61500	TU PLAN BD ELWD 50x		1	1		1	✓	1	1	
E	MUE61900	TU PLAN BD ELWD 100x		1	/		/	/	/	/	
tive	MBP60170	L2-DIC DIC Prism for Eclipse Microscopes		1	/		1		/	/	İ
Objective Lenses and Accessories	MBN66923	LV-PO Polarizer for LV-U EPI2 (MBE60200)		/	/		/		/	/	
ö	MBN66922	L-AN Analyzer for LV-U EPI2 (MBE60200)		<u> </u>	/		<u> </u>			/	
	MBN66921	YM-PO Polarizer for LV-U EPI FA (EDC52200)		,	-		/		/	· ·	
	I PROOPLIAND	I TIVI FO FUIAILEGI IUI LV-U EPI PA (EUUSZZZUU)		✓							

#### **CLASS 1 LED PRODUCT**

8-segment LED Ring Light is a Class 2 LED Product

CAUTION – CLASS 2 LED RADIATION DO NOT STARE INTO THE BEAM

#### ISO/IEC 17025 Certified

Nikon Corporation Industrial Metrology Business Unit is certified as an ISO/IEC 17025 accredited calibration laboratory for measuring microscopes and measuring projectors (profile projectors) by the Japan Accreditation Board for Conformity Assessment.

(ISO/IEC 17025: International standard, which specifies the general requirements to ensure that a laboratory is competent to carry out specific tests and/or calibrations)

Date of Initial accreditation:	September 8, 2006
Scope of accreditation:	Measuring microscopes
Accredited section:	Industrial Metrology Business Unit
Calibration site:	Customer's laboratory (field service)
Expanded Uncertainty:	X/Y-axis indication accuracy of measuring microscopes Linear scale up to 300 mm: $(0.70 + 5.0 \times 10^{-3} \times L) \mu m$

Specifications and equipment are subject to change without any notice or obligation on the part of the manufacturer. May 2023 ©2006-2023 NIKON CORPORATION

N.B. Export of the products\* in this brochure is controlled under the Japanese Foreign Exchange and Foreign Trade Law. Appropriate export procedures shall be required in case of export from Japan. \*Products: Hardware and its technical information (including software)



TO ENSURE CORRECT USAGE, READ THE CORRESPONDING MANUALS CAREFULLY BEFORE USING THE EQUIPMENT.



#### **NIKON CORPORATION**

Shinagawa Intercity Tower C, 2-15-3, Konan, Minato-ku, Tokyo 108-6290, Japan phone: +81-3-6433-3701 fax: +81-3-6433-3784 https://industry.nikon.com/

NIKON METROLOGY EUROPE NV

Interleuvenlaan 86 B-3001 Leuven, Belgium phone: +32-16-74-01-00 fax: +32-16-74-01-03 E-mail: Sales.Europe.NM@nikon.com https://industry.nikon.com/en-gb/

UNITED KINGDOM phone: +44-1332-811-349 fax: +44-1332-639-881 **E-mail: Sales.UK.NM@nikon.com** 

NIKON METROLOGY SARL

FRANCE phone: +33-1-60-86-09-76 fax: +33-1-60-86-57-35 E-mail: Sales.France.NM@nikon.com

NIKON METROLOGY GMBH
GERMANY phone: +49-211-45-44-69-51
E-mail: Sales.Germany.NM@nikon.com

**NIKON INSTRUMENTS S.p.A.**ITALY phone: +39-055-300-96-01 fax: +39-055-30-09-93

NIKON METROLOGY, INC.

12701 Grand River Road, Brighton, MI 48116 U.S.A. phone: +1-810-220-4360 fax: +1-810-220-4300 E-mail: Sales.NM-US@nikon.com

https://industry.nikon.com/en-us/ NIKON METROLOGY - MÉXICO E-mail: Sales.NM-MX@nikon.com

NIKON PRECISION (SHANGHAI) CO., LTD.

CHINA (Shanghai branch) phone: +86-21-6841-2050 fax: +86-21-6841-2060 (Beijing branch) phone: +86-10-5831-2028 fax: +86-10-5831-2026 (Guangzhou branch) phone: +86-20-3882-0551 fax: +86-20-3882-0580

**NIKON INSTRUMENTS KOREA CO., LTD.** KOREA phone: +82-2-6288-1900 fax: +82-2-555-4415

NIKON SINGAPORE PTE. LTD.

SINGAPORE phone: +65-6559-3651 fax: +65-6559-3668 E-mail: NSG.Industrial-sales@nikon.com ISO 14001 Certified for NIKON CORPORATION

ISO 9001 Certified for NIKON CORPORATION Industrial Metrology Business Unit

PT. NIKON INDONE	<b>SIΔ</b>

INDONESIA phone: +62-267-864-3949 fax: +62-267-864-3950 E-mail: PTN.Instruments@nikon.com

NIKON SALES (THAILAND) CO., LTD. THAILAND phone: +66-2633-5100 fax: 66-2633-5191

^			

Printed in Japan (2305) Am/M

Code No. 2CE-IOGH-2